

UNIVERSITY OF KENTUCKY · COLLEGE OF AGRICULTURE · COOPERATIVE EXTENSION SERVICE AGRICULTURE · HOME ECONOMICS · 4-H · DEVELOPMENT

Introc	uction
IIIIII	ULLIVII

This book belongs to:

My	name:	
My	address:	
My	phone no.:	

You are about to begin the second unit in the 4-H Citizenship Project, entitled "My Neighborhood."

In this unit you will:

- 1. Get to know your neighborhood and your neighbors.
- 2. Practice being a "good neighbor."
- 3. Help others learn to be good neighbors.
- 4. Practice good citizenship in your school.

This unit should be completed in one year or less. Review this project book and decide what you would like to do for your project. List your goals on the 4-H Project Summary in the back of this book. Turn in your completed project book and summary to your leader when you have completed the unit.

In this unit you will learn that being a "good citizen" is also important outside your family and friends. Let's take a look at citizenship in your neighborhood.

Acknowledgements

This project book was adapted by the University of Kentucky, College of Agriculture, Cooperative Extension Service from material prepared by the Southern Regional 4-H Citizenship Literature Committee. The original material was prepared through a grant from the Coca-Cola Company, and the committee consisted of Norma Roberts, Louisiana (Chairman); Treva Sawatski, Arkansas; Ruth Milton, Florida; Maurice Spencer, Georgia; Robert Soileau, Louisiana; and Ben Powell, Tennessee.

Part I


Who Are My Neighbors?

People who live in the same area are called neighbors. They see one another often. They live next door, in the same apartment unit, or down the street or road. The place where they live is called the neighborhood. People in a neighborhood all want to keep their area a good place to live. A neighborhood then can offer the protection and companionship of neighbors.

How well do you know your neighbors.? Some of your neighbors may be "friends you haven't met." Some people have never met the people who live next door, much less those down the block or across the street. Friendships can happen only when people meet each other. Strangers can't be friends or real neighbors so it's important to meet the people who live near you. This unit will help you get to know your neighbors.

Neighborhood Map

Make a neighborhood map in the space on page 4. You can decide on your own how big an area you want to call your neighborhood, but for this map include about 5 to 10 neighborhood families.



Directions:

On your map show the houses or apartments of the 6 to 10 neighborhood families. Place them as they are in your neighborhood. Try to go in all directions around your home. If you live in a rural area, your neighbors may be farther away, but they are still your neighbors. Label each house with the names of all their family members. You may need to number the homes and list the names on another sheet of paper.

"Μψ	Ne	iah	ь	rhc	boi		_	Į					ļ						1	L
		- 9-				Ļ	Ļ	ļ		ļ	ļ	ļ	ļ	ļ	Ļ	Ļ	<u> </u>	ļ	ļ	<u> </u>
														Γ				T	And the second second	
			ben provinsi basarin.		1	decontraction of	Î	1 m			<u> </u>	T		1	1	İ	1	Ť	-	Ť
			bintoscoto (costo		-			-			<u> </u>	+			<u> </u>		1	1	68 200303000000000	1
-				-				-	-	-	-			*****				+		
-			94000000000000000			-		-							<u></u>	<u> </u>		-	+	
	-contention of			bika protesta ant		-	-	-	-	-				ļ	-	<u> </u>			-	-
					Ļ	ļ		ļ		<u> </u>		ļ	-			ļ	ļ	ļ		
			000000000000000000000000000000000000000				L							1						
										-									T	
						T	1	Ī	T	Î	1	Í		1		Î	T	Ť		Î
							1	1			-	1					1	†		<u> </u>
						-	<u>†</u>	<u>+</u>	-	-		-		-		-	-	+	-	
-			pegrados chemición			-	-	+				-								+
		-	*****		Į		<u> </u>	<u> </u>			ļ	<u> </u>	ļ			ļ	ļ	ļ		ļ
								ļ		<u> </u>			ļ	Ļ	ļ	ļ		ļ	<u></u>	
					Į.			ļ			_			L	Ļ			ļ		
																			T	
					1			Ī				1						T		Ť
					<u>†</u>	1	1	1	+	1	<u>†</u>	1	<u>†</u>	t		1	1	t	-	1
-						1		†	+	-		-	<u> </u>		-	1	1	+	-	+
						-	+	+		-			-	+			+		101 002042010103200	
													ļ	<u> </u>	<u> </u>	<u> </u>	daman	<u> </u>	-	
-			********				ļ	-		-	-		L		ļ	ļ		ļ		-
-				-	ļ	<u> </u>	ļ	ļ		<u> </u>	<u> </u>	Ļ	ļ		ļ	ļ	ļ	<u> </u>	<u> </u>	
													L	L	L					Ļ
Me			, N	0 1-	hh															
	51.1	UU		eit	μισ	613	1	4			T	1		1	-	1	T	T	1	T
Do	you	kn	ow	all	of	the	ne	igh	bor	s or	y y c	dur	ma	p?	lf n	ot.	try	to	-	t
mee	et th	IOS	e th	at	you	do	n't	kn	ow.	Asl	(yo	bur	par	ent	s to	he he	elp	you		-
Exp	lair) to	yo	ur i	bei q	jhb														+
Citi	zen	shi	рр	roje	ect.	-	<u> </u>		-	-			ļ			-	-	-	-	-
	<u></u>	C :		net	<u></u>						L -								<u> </u>	-
ln y you											n a	vol	ii tr	ie r	iew	ne	ign	por	5	


Being A Good Neighbor

A neighborhood is made up of people whose actions affect each other. It is important that each person in the neighborhood acts in a way that does not take away the rights of the other people there. This is what being a good citizen in the neighborhood is all about.

Neighborhoods often have rules--or even laws--that protect the rights of those who live there. These rules are different in various neighborhoods but some might be like these:

- Property laws that protect the things people own.
- Pet laws that say pets must be kept on the owner's property or on a leash.
- Noise laws that say one neighbor should not disturb others with loud noise.
- Pollution laws that prohibit burning trash.
- Litter laws that say people should keep the neighborhood clean and free of trash.

Let's take a look around a neighborhood and see if there are any signs of people's rights being abused. How many can you find?



Things To Do

Neighborhood Rights and Responsibilities


What are some rules or laws that you think would be good for your neighborhood? List them here.

Neighborhood Rules or Laws

1	 	 	
2			
3.			
4			
5			
6			
7			
8			

Obeying neighborhood rules or laws shows that you care about the rights of other people and that you are a good neighborhood citizen. This is your responsibility in return for the right to have good neighbors.

Ask an adult about the rules or laws in your neighborhood that protect the rights of you and your neighbors. Are they some of the same ones you listed? Place a check (\checkmark) by those that are really rules or laws in your neighborhood.



Being a Good Neighbor

Being a good neighborhood citizen is more than just meeting your neighbors. It means showing your neighbors that you care about them. Some ways to do this are:

- 1. Protect a neighbor's newspaper when it's about to rain.
- 2. Keep your pets and toys out of your neighbor's yard.
- 3. Take a neighbor a gift of flowers you picked or food you prepared.
- 4. Help your neighbors cut their grass, or cut it for them when they are away or ill.
- 5. Buy or make a birthday or holiday card for a neighbor.
- 6. Give a neighbor something from your garden.
- 7. Run an errand for a neighbor.
- 8. Take the time to visit with a neighbor who lives alone.
- 9. Respect your neighbor's property and privacy. Play in your own yard unless your neighbor has invited you to play in his or hers.
- 10. Clean up around the outside of where you live to make your neighborhood look better.

These are all simple ways to show your neighbors that you care about them. Choose three or more ideas and list what you did.

Things I Did to be A Good Neighbor

Helping Others To Be Good Neighbors

You can help others in your neighborhood to be good neighbors, too. Most people are just like you. They may be too busy or even a little bashful when it comes to meeting their neighbors. You can help them now that you've found out about some of the rewards of being neighborly. Ask your parents to help you decide what to do. Ask other neighbors to work with you on the projects.

Things to Do:

Working With Others

Choose one (or more) of these ideas and carry it out.

1. Make a neighborhood map and on it label the homes with the names of those people who live there. Also, tell other interesting things such as where they work. Give copies to your neighbors to help them get to know each other.

2. Make a poster of magazine pictures or your own drawings showing ways neighbors can live and work together for the good of all. Put up your poster in a place where neighbors will see it.

3. Find an area in your neighborhood that is littered, unkept or unsafe and improve it.

4. Have a neighborhood supper or picnic. Invite some of your neighbors to come with food items so they can meet each other as they share a meal.

5. Plan a neighborhood work day to clean up or fix up something that the whole neighborhood uses. Get some neighbors together to decide what to do and when.



Part IV

Being A Good Citizen At School

Your schoolmates and teachers are your school neighbors. They are affected by you and your actions just as much as neighbors living near you.

What kind of a school neighbor or citizen are you? The way you answer these questions will give you some idea.

Yes No Check Your Answer 1. Do you study your lessons regularly? 2. Do you take an active part in class? 3. Do you serve on a committee when asked? 4. Do you vote in school elections? 5. Is your school desk free from any marks that you put there? 6. Do you show respect for your teacher and classmates by paying attention when they are talking? 7. Do you get to school on time? 8 8. Are you friendly toward each of your classmates? 9. Do you use good table manners in the school cafeteria? 10. Are you careful not to throw trash on the floor or playground at school? 11. Do you complete your lessons on time? 12. Do you take care of your school books?

How did you do? Each item is important for good school citizenship. If some apples are circled, you have some idea of what you need to work on in this project.

It is important for you to be a good school citizen. It's important not only while you're in school, but for the future of our country, too. Records have shown that students who are good school citizens usually turn out to be good all-around citizens when they leave school to take their place in adult community life. So you can see why schools consider it a very important part of their job to help boys and girls be good school citizens.

Nearly everything in school helps you in some way to be a good citizen. The subjects taught in your regular classes help. Extra activities, such as after-school sports, 4-H and other clubs and school parties help. Student government, school assemblies and homeroom meetings all help you think through and solve common problems.

Things To Do:

(Be sure to check with your teacher or school principal before starting any projects at your school.)

Choose and complete one or more of the following activities:

1. Find an area of your school that is littered, unsafe or unattractive and improve it.

2. Choose a "secret pal" for a week. Do nice things for him or her.

3. Make a poster about a school problem such as litter, noise, respect for property or school spirit and display it at school.

4. Organize a clean-up committee to keep your school and school ground clean.

5. Interview your principal about some of the needs of your school that your 4-H group can help with. Present these to your group and help them decide on what they'd like to do. Help them to organize committees to get everyone involved in the project(s) chosen.

6. Find out about the history of your school and present a program on this at a school assembly.

7. Start a big brother or big sister program at your school to help the younger children get the most out of school clubs and class work. This could range from tutoring to inviting them to 4-H programs or sports events.

8. Make new students feel welcome by introducing them to your friends. Invite them to be 4-H members.

My Neighborhood
Date
Name
Address
AgeGrade in SchoolYears in 4-H
Years in Citizenship Project
Name of 4-H Group or Club
My Project Goals: (Tell the things you want to do or learn in the project this year.)
Part I - Who Are My Neighbors?
What I Did:

Part I -	(Continued)
W	/hat I Learned:
_	
_	
_	
_	
_	
_	
Dorf II	Deing a Cood Neighbor
	Being a Good Neighbor
V	/hat I Did:
—	
—	
_	
_	
_	
M	/hat I Learned:
_	
W 	/hat I Learned:

What I Did:	
What I Learned:	
What I Learned: V - Being a Good Citizen at School	
What I Learned: V - Being a Good Citizen at School	
/ - Being a Good Citizen at School	

Part III - Helping Others to be Good Neighbors

Part IV - (Continued)

What I Learned:

Citizenship in Other 4-H Projects

Citizenship responsibilities in earning and spending, and in many other areas of life, are practiced through 4-H projects. These are a central part of your 4-H experience. Learning to sew or build a birdhouse is not citizenship education in itself, but there are citizenship responsibilities that go along with learning such skills. These skills can be used to help you and others. You can help yourself by:

- Broadening your interests and knowledge.
- Developing self-confidence and self-discipline.
- Developing an awareness of job opportunities.
- Learning how to make intelligent decisions.
- Getting pleasure from interesting activities.

At the same time, you can help others by:

- Standing on your own feet and being less dependent.
- Serving family and friends through project skills.
- Helping younger members learn.

Additional Citizenship Units

Good citizenship involves more than understanding and participating in government. Good citizenship is important in relationships with your family, friends, and neighbors. Good citizenship is important to your 4-H Club and other organizations you belong to. It means understanding and appreciating yourself and your heritage, and having the same respect for other people and their heritages.

The citizenship project is made up of a series of seven units. You have probably used some of these units in previous years and you may take the other units in the future. The citizenship project consists of the following units:

Unit 1 Me, My Family and My Friends

Unit 2 My Neighborhood

Unit 3 My Clubs and Groups

- Unit 4 My Community
- Unit 5 My Heritage
- Unit 6 My Government
- Unit 7 My World

4-H PLEDGE

The 4-H Pledge is an outline for the 4-H Citizenship Project. Citizenship education through 4-H should provide three-fold learning-knowing, feeling, acting.

I Pledge

- My Head to clearer thinking
 - Understanding -using our heads for clearer thinking, getting information and understanding issues.
- My Heart to greater loyalty Attitudes-using our hearts to appreciate our rights and feel our responsibilities.
- My Hands to larger service, and

My Health to better living for my Club, my Community, my Country, and my World.

Skills-using our hands and healthy bodies and minds to put into practice what we understand and feel we should do.

4-H Citizenship Pledge

We individually and collectively pledge our efforts from day to day to fight for the ideals of this nation.

We will never allow tyranny and injustice to become enthroned in this, our country, through indifference to our duties as citizens.

We will strive for intellectual honesty and exercise it through our power of franchise.

We will obey the laws of our land and endeavor increasingly to quicken the sense of public duty among our fellowmen.

We will strive for individual improvement and for social betterment.

We will devote our talents to the enrichment of our homes and our communities in relation to their material, social and spiritual needs.

We will endeavor to transmit to posterity this nation, not merely as we found it, but freer, and more beautiful than it was transmitted to us.

Edited by Patricia P. Schrader, former Extension Information Specialist - 4-H Designed and Illustrated by Annette Meyers, former Graphic Artist-Publications

Educational programs of the Kentucky Cooperative Extension Service serve all people regardless of race, color, age, sex, religion, disability, or national origin. Issued in furtherance of Cooperative Extension work, Acts of May 8 and June 30, 1914, in cooperation with the U.S. Department of Agriculture, C. Oran Little, Director of Cooperative Extension Service, University of Kentucky College of Agriculture, Lexington, and Kentucky State University, Frankfort. Publications are also available on the World Wide Web at http://www.ca.uky.edu. Issued 1-1983, revised 8-1994, Last printed 2-1998, 1500 copies, 52000 copies to date.